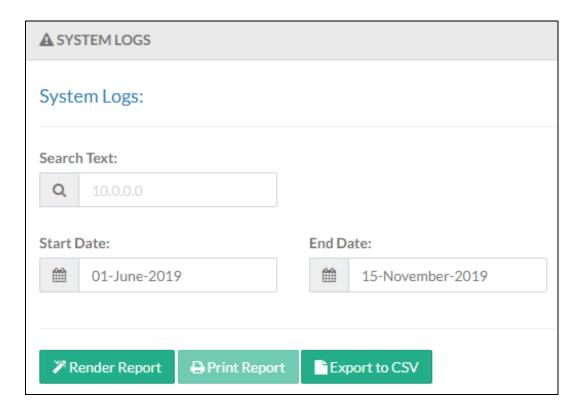


From the main menu, navigate to **System Settings > System Logs**.

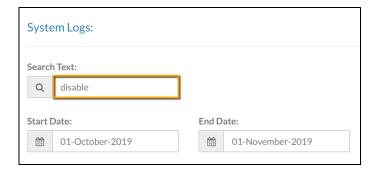
System Logs provide an audit trail of all activity within Kerauno. This tool is useful for monitoring user activity, tracking, or troubleshooting changes made to the system.

Main Menu

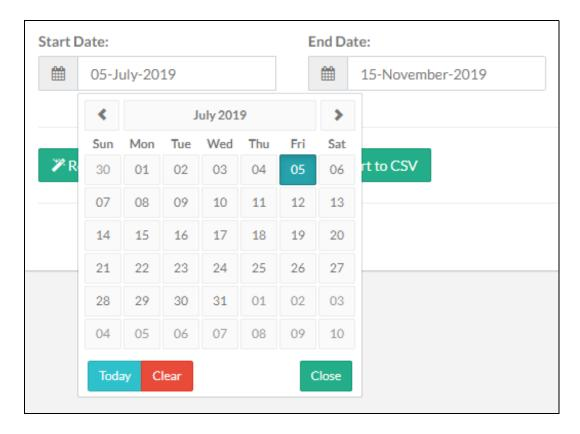


Render Report

Enter search criteria in the **Search Text** field to isolate report results (e.g., log in, disable, report).



Set the **Start Date** and **End Date** for the report period.



Report Output Options

- Click **Render Report** to view the report onscreen in Kerauno. A report can be printed or exported to CSV once rendered on screen.
- Click **Print Report** to route to a local printer or download as a PDF.
- Click Export to CSV to use the data in Microsoft Excel or other data management tool.

Render Report Example

